
1) Complete the sentence and colour the image to show one hundredth.



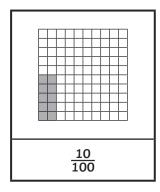


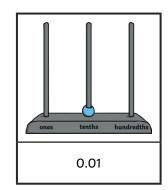
A hundredth is one whole split into a _____ equal parts.

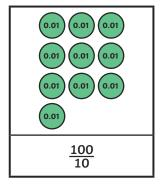
2) Complete the grid.

Model	Words	Fraction	Decimal
			0.12
	four hundredths		
0.1 0.1 0.1 0.1 0.1 0.1 0.01 0.01			

3) Circle the models that do not represent 10 hundredths.



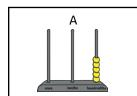




4) Complete the calculations.

100

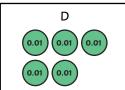
1) Which is the odd one out? Explain why.



В

0.5



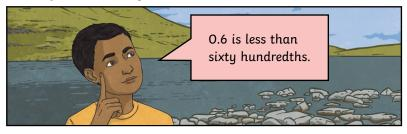




2) What is the same and what is different about this fraction and decimal number? Explain why.

0.89

3) True or false? Explain your answer.





1) a) Put the models and images in ascending order. С D В Ε F G ninety-seven 0.04 0.40 hundredths b) Write 3 different decimal numbers that would fit between the first and second images you have ordered above. 2) Work with a partner. You each need a different coloured pen or pencil. Roll a dice to make your tenths, then again to make your hundredths. Label your numbers on the number line below. The first person to get 3 in a row is the winner. 0.1 0.66